

RS-232/485/422 HK-5103A Photoelectric Isolation Interface Converter User Manual

I. Summary

Compatible with the Recommended Standards of RS-232C, RS-422 and RS-485, HK-5103A photoelectric isolation interface converter can convert the single-ended RS-232 signal into balance differenced RS-422 or RS-485 signal. The built-in photoelectric isolator can provide an isolation voltage of as high as 250 Vrms. Also, there is a rapid transient voltage suppression protector for protection of RS-422/RS-485 interface with advanced TVS(TRANSIENT VOLTAGE SUPPRESSOR) technology adopted. Undernormal conditions, the TVS tube is in the state of high resistance. However, when both ends of the TVS tube are hit by a transient high energy, the impedance at both ends can be depressed by the TVS at a very high speed, and after absorbing a high current, the voltage between the two ends is suppressed and kept at a pre-set value, therefore no damage is caused to the electrical components behind by the transient high voltage impact. The protector can effectively restrain lightning or ESD (electro static discharge) with a protection voltage of 600W on each line for lightning surge and surge voltage or transient overvoltage possibly caused up by various reasons, and at the sametime, a high-speed transmission of RS-422/RS-485 interface is ensured by the tiny capacitance between the poles. Through a DB9 female connector RS-232 interface is connected to other interfaces compatible with RS-232C standard, and for RS-422 and RS-485 interfaces a DB9 male connector is to be used for connection. The unique I/O circuit of the internal zero delay auto transceiver contained in the converter controls the data stream direction automatically without any handshaking signal (for example RTS, DTR etc). The converter is plug-and-play without any jumper settings needed for mode shift between full duplex (RS-422) and half duplex (RS-485).

The converter is applicable for all the existing communication software and interface hardware without any software modifications for the previous working mechanism based on RS-232.

A reliable and stable point-to-point and point-to-multipoint communication can be ensured by HK-5103 Aphotoelectric isolation interface converter. For point-to-multipoint communication, as many as 32 interface facilities of RS-422 or RS-485 standard can be connected to each converter, and a high data transmission rate of 300-115.2 KBPS can be achieved. Power indicator light and data traffic indicator light are also available with the converter for malfunction indication. Two conversion communication modes including RS-232 to RS-422 and RS-232 to RS-485 are supported.

II. Performance parameters

- 1. Interface characteristic: compatible with the standards of RS-232C and RS485/RS-422 issued by EIA/TIA.
- Electric interface: DB9 female connector for RS-232 interface input end, DB9 male connector for RS-422/RS-485 interface output end.
- 3. Protection grade: +/-15KV ESD protection for RS-232 interface, and 600W surge protection each line for RS-422 and RS-485 interfaces.
- 4. Isolation degree: isolation voltage 2500Vrms 500DC non-stop.
- 5. Operation mode: asynchronous half duplex or asynchronous full duplex.
- 6. Signal indication: 3 pilot lamps for Power (PWR), Send (TXD) and Receive (RXD).
- 7. Transmission media: twisted pair cable or shielded cable.
- 8. Transmission rate: 115.2K BPS to 300M, 38.4K BPS to 2.4KM and 9.600 BPS to 5KM.
- 9. Dimensions: 113mm*55mm*25mm.
- 10. Working circumstance: -25°C to 70°C, relative humidity 5%-95%.
- 11. Transmission distance: 0-1,200meters(115,200bps-9,600bps).

III. Connector and signal

RS-232C bay-line distribution

DB 9 Female (PIN)	RS-232C Interface signal		
1	Earth protection		
2	Receive data SIN(RXD)		
3	Send data SOUT(TXD)		
4	Data terminal ready DTR		
5	Ground signal GND		
6	Data setting ready DSR		
7	Request send RTS		
8	Clear send CTS		
9	Ring indication RI		

RS-485/RS-422 output signal and connector end bay-line distribution

DB 9 Male (PIN)	Output signal	RS-422 full-duplex connection	RS-485 half-duplex connection
1	T/R+	Send(A+)	RS-485 (A+)
2	T/R-	Send(B-)	RS-485 (B-)
3	RXD+	Receive(A+)	None
4	RXD-	Receive(B-)	None
5	GND	Underground line	Underground line
6	VCC	Power supply: 10-30VDC input / 9VDCoutput	Power supply: 10-30VDC input / 9VDCoutput
7	N/A		
8	N/A		
9	N/A		

IV. Hardware installment and application

Read the user manual carefully before installing the HK-5103A photoelectric isolation interface converter. Connect the attached communication cable to RS-232 interface, and insert the power supply converter to power socket. The product adopts the DB-9/DB-9 general used connector for input and output interface without jumper setting for RS-485 or RS-422 automatic communication mode. Either twisted pair cable or shielded cable is applicable for easy installation or un-installation. T/R+T/R-represents sending and receiving the A+/B-, RXD+/RXD- represents receiving the A+/B-, VCC represents power input or output, GND represents public underground line. Point-to-point and point-to-multipoint

Half duplex communication use the two lines of T/R+ and T/R-, point-to-point and point-to-multipoint full duplex communication use the four lines of T/R+, T/R-, RXD+ and RXD-.

HK-5103A interface converter supports the following 4 communication modes:

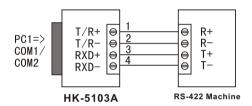
- 1. Point-to-point 4-line full duplex
- 2. Point-to-multipoint 4-line full duplex
- 3. Point-to-point 2-line half duplex
- 4. Point-to-multipoint 2-line half duplex

In order to prevent the signal reflection or interference when converter is used in full-duplex orhalf-duplex mode, a proper matching resistance should be connected at the terminal of the line (120 Ω 1/4W).

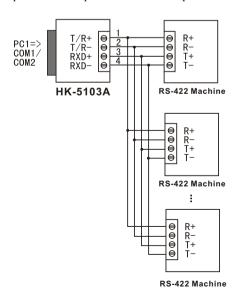
V. Communication connection chart

Conversion from RS-232 to RS-422

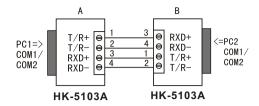
1.RS-422 point-to-point 4-line full duplex communication



2. RS-485 point-to-multipoint/2-line half duplex

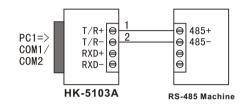


3. Half-duplex communication connections between HK-5103A interfaces

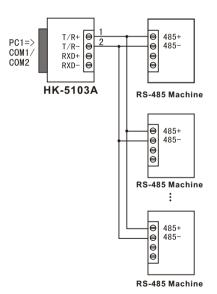


Conversion from RS-232 to RS-485

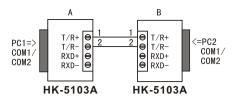
1. RS-485 point-to-point/2-line half duplex



2. RS-485 point-to-multipoint/2-line half duplex



3. Half-duplex communication connections between HK-5103A interfaces



VI. Problems and resolutions

- 1. Data communication failure
 - A. Make sure RS-232 interface connection is correct.
- B. Make sure RS-485/RS-422 output interface connection is correct.
- C. Make sure power supply is OK.
- D. Make sure the wire terminal connection is OK.
- E. Make sure the pilot lamp flashes when receiving.
- F. Make sure the pilot lamp flashes when sending.
- 2. Data missing or incorrect
- A. Check to see whether if the data rate and format at both ends of the communication equipment are consistent.